OSI LaserDiode, Inc.

An OSI Systems Company

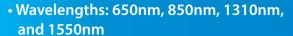
4 Olsen Avenue, Edison, NJ 08820 USA phone: (732) 549-9001 • fax: (732) 906-1559

www.laserdiode.com

TCW TriBiner Series:

Triple Wavelength Instrument Laser


ISO 9001:2008 Certified



- High Peak Optical Power
- Includes 650nm Red Laser for Fault Finding
- Compact Space Efficient Footprint
- Cost Saving Parts Count Reduction
- RoHS Compliant

Typical Applications:

OTDR Instruments Spectroscopy Photon Counting Optical Sensors Talk Sets



OSI Laser Diode, Inc.'s TCW TriBiner Series fiber coupled lasers are designed to meet the performance demands of the optical test equipment marketplace. These high peak optical power lasers serve 850nm through 1550nm wavelengths and are available in a compact triplex package. The TriBiner incorporates a 650nm red laser for convenient fault finder capability.

Characteristics @ T_a= 25°C

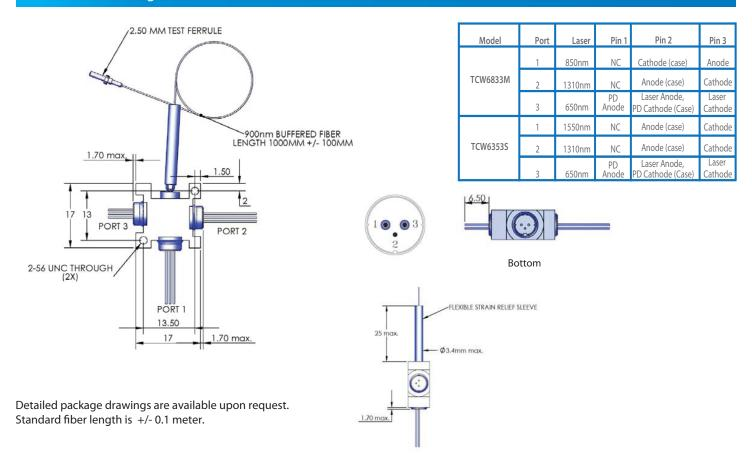
Standard Model Specifications

Reliability data available upon request

Other combinations are available upon request

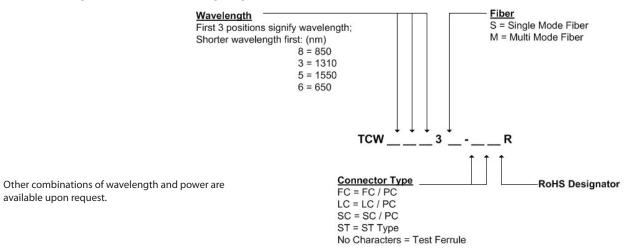
			TCW6833M-XXR		TCW6353S-XXR		
	Parameters	Symbol	Conditions	Тур.	Conditions	Тур.	Units
Port 1	Optical power (fiber)	Po	4A I _f ; 200 ns PW; 0.1% D/C	45	1A If; 10 us PW; 1% D/C	85	mW
	Center wavelength	λ	4A I _f ; 200 ns PW; 0.1% D/C	850	1A If; 10 us PW; 1% D/C	1550	nm
	Spectral width (RMS)	Δλ	4A I _f ; 200 ns PW; 0.1% D/C	6	1A I _f ; 10 us PW; 1% D/C	8	nm
	Threshold current	I _{th}	$P_w = 200 \text{ ns; D/C} = 0.1\%$	250	$P_w = 10 \text{ us; D/C} = 1\%$	35	mA
Port 2	Optical power (fiber)	Po	1A I _f ; 10 us PW; 1% D/C	225	1A I _f ; 10 us PW; 1% D/C	90	mW
	Center wavelength	λ	1A l _f ; 10 us PW; 1% D/C	1310	1A I _f ; 10 us PW; 1% D/C	1310	nm
	Spectral width (RMS)	Δλ	1A I _f ; 10 us PW; 1% D/C	5	1A I _f ; 10 us PW; 1% D/C	5	nm
	Threshold current	I _{th}	$P_{w} = 10 \text{ us; D/C} = 1\%$	30	$P_w = 10 \text{ us; D/C} = 1\%$	30	mA
Port 3	Optical power (fiber)	Po	40mA I _f	0.5	40mA I _f	0.5	mW
	Center wavelength	λ	40mA If	650	40mA I _f	650	nm
	Threshold current	I_{th}		25		25	mA
Common	Operating temp. rang	е Т _{ор}	@ rated drive conditions	-20 to 50	@ rated drive conditions	-20 to 50	°C
	Storage temp. range	T _{stg}	non operating	-40 to 85	non operating	-40 to 85	°C
	Fiber Length	L	per mechanical outlines	1	per mechanical outlines	1	Meter
	Fiber Type	F _t	62.5/ 125/ 900 um MMF		9/ 125/ 900 um SMF		

Combiner Package and Pin Out



Part Numbering Diagram

When ordering, refer to the numbering diagram below.



Products can be ordered directly from OSI Laser Diode, Inc. or its representatives. For a complete listing of representatives, visit our website at

www.laserdiode.com

Personal Hazard and Handling Precautions:

Handle optical fiber with normal care, avoiding stretch, tension, kink or bend abuse. ESD precautions apply. Normal aversion reactions will protect from radiation hazards to the eye associated with devices of this kind. Class 3B Laser

Warranty:

Please refer to your product purchase agreement for complete details or check with your OSI Laser Diode sales representative.

Notice:

OSI Laser Diode, Inc. reserves the right to make changes to the products or information contained herein without notice. No liability is assumed as a result of their use or application.